Type R023

Roller blind width:	max.2.00 m	(depending on the fabric)
Roller blind height:	max.2.00 m	(depending on the fabric)

Operation:

Pattern of

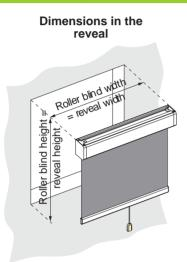
the hanging: Optional facing inwards or outwards (standard: facing inwards)

Standard: tassel

Profile colour: Standard white RAL 9016 or grey RAL 9006 Optional black RAL 9005 or brown RAL 8077

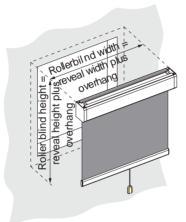


Measuring and ordering



Mounting in the reveal Measure the reveal exactly at the necessary mounting height.

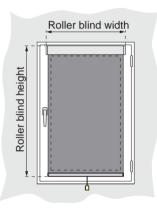
Dimensions for face fixing



Mounting for face fixing When mounting in front of the window, allow for the necessary overhang.

www.rolety.czest.pl

Dimensions on the wing of the window



Mounting on the wing of the window Make allowance for the side distance of the fabric from window fittings.

Roller blind width

From the outermost point of the left cover cap to the outermost point of the right cover cap. The fabric is 30 mm narrower than the roller blind width.

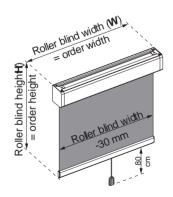
Roller blind height

From the topmost point of the cassette to the bottommost point of the closing profile of the hanging.

Roller blind width (W)	=	Order width
Roller blind height (H)	=	Order height

The basic price is determined on the basis of the width (W), the height (H) and the fabric quality (note the price group).

Additional charges for valance, mounting variants or special accessories are added to the basic price.



Mounting

Mounting

Various fix brackets and block holders are available for simple mounting of the pre-assembled roller blind on the wall, on the ceiling, in the window jamb or on the wing of a window. Standard: Wall or ceiling mounting with clip.

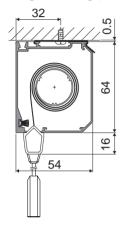
Distances from other objects

Minimum distance between the hanging and protruding parts (e. g. window handles, etc.): 10-15 mm.

Special variants

Available as special accessories are adjustable face fix brackets (60-108 mm, 108-156 mm and 156-204 mm) that can be used in place of the face fix bracket 33 mm.

Ceiling mounting (with clip)

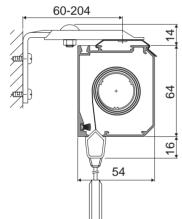


C 64 16 54 2

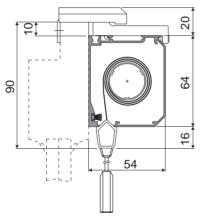
Wall mounting(with face fix bracket 33 mm)

S e.

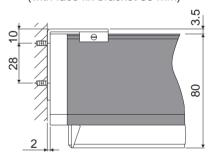
Wall mounting (with face fix bracket, variabel)



Mounting on the wing of a window (with block holder)



Mounting in the window jamb (with face fix bracket 33 mm)



Valance

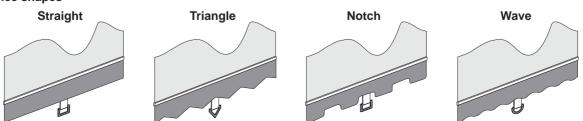
www.rolety.czest.pl

The valance is available as an option for Type R023.

The roller blind hanging and the valance can be combined from all textile or non-coated fabrics of the roller blind collection. The valance shape can be freely selected.

The roller blind with valance is fitted with the closing profile for hangings with a valance, into which the upper part of the valance is inserted. The valance is bordered and the colour of the border matches the colour of the profile. To operate the blind, a pull ribbon with a handle is fitted that matches the valance shape and the border.

Valance shapes



Fixing clip Face fix bracket



