Type V093 Vertically curved unit

Dimensions:

Straightened track length: max.5.6mUnit height: max.5 m

Operating height: Standard dimension 1.55 m measured from the topmost point of the end cap for chain/cord.

Louvre widths in mm:127 (standard)

89 63.5

Other louvre widths on inquiry.

Minimum radius:R1 = R2 = 500 mm

Angle: max. 55!

Louvre stacking:
In the centre of the unit.

Louvre stack width:

Depends on the number and width of the louvres (for table of louvre stack widths, see the price list).

Mounting variants


- Top fix brackets
- Face fix brackets with adjustable distances from the wall: 60-108 mm, 108-156 mm, 156-204 mm

Take-off dimensions

Recommended floor clearance: In the case of flat, even floors approx. 1 cm, in the case of highpile carpeting or out-of-horizontalî floors approx. 3 cm.

Note:

Only symmetric units possible.



Measuring and Pricing

Variant 1:

The curved unit Type V093 is defined via the angles, the radius the straight sections and the unit height.

Variant 2:

The window opening is measured as for slope unit Type V070.

Variant 3:

The unit is measured on the spot with simple measuring aids.

Note: Please attach sketch or template

Order height = Unit height

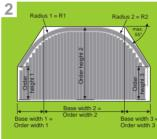
(From topmost edge of the track at the highest point to bottommost edge of the louvres.)

Radius when measuring for the track:

State the radius to the outer edge of the track.

Standard variant

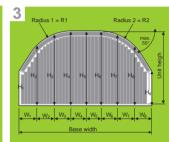
Measure the unit or the window opening. Calculation of the unit with the aid of the Production Software on the basis of these measurements is possible. (When ordering, state whether the window/reveal dimensions or the track dimensions were measured.)



Gable window or gable wall

Determine what area is to be covered. Mark the top corner points on the building, drop a plumb line to the base and mark there.

Measure the base widths.
Measure the heights.
State the desired radius.
The factory will calculate the dimensions of the unit.



www.rolety.czest.pl

Measuring the wall

Measure the base width of the opening. Divide the base width into equal parts (make sure that at least 3 measuring points lie within the radii section). At these points, measure the height of the opening. The unit are is then calculated and produced at the factory (the radius are calculated from the H-points).

Price width = Straightened track length Price height = Unit height

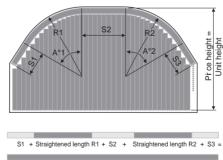
The straightened track length of the arc (in cm) is calculated by applying the following formula:

Radius (in cm) x angle x 0.0175

The basic price is determined on the basis of price width, price height, additional charge for curved units and louvre quality (note the price group).

Additional charge for the curved unit is added to the basic price.

Additional charges for track colour, louvre widths, operation and mounting variants are added to the basic price.



Price width = Straightened track length

Operation variants

The Type V093 unit is fitted with the operation variant chain/cord with planetary gear 4:1 or the motor system (12 V).

The manual operation variant can be fitted left or right.

The IQ-Motor can be positioned right, left, top right and top left (Straight section of minimum 400 mm must be planned + 100 mm each module).

Chain/cord 4:1 with cord lock



IQ-Motor system

